RESEARCH

Open Access

Medical expenditure for strabismus: a hospital-based retrospective survey



Lei Yang^{1†}, Yiduo Min^{1†}, Zhiyan Jia^{1*}, Yupeng Wang², Rihui Zhang¹ and Bitong Sun¹

Abstract

Background and aims: The misconception of the purpose of strabismus treatment has, on the one hand, affected the motivation of strabismus patients to seek care and, on the other hand, has resulted in strabismus not being covered by health insurance, both of which interact to limit the motivation of strabismus patients and also impose a financial burden on strabismus patients. Previous studies on the cost of strabismus had only addressed the cost utility and functional and psychosocial benefits of strabismus surgery. The aim of this study was to estimate the direct medical expenditure incurred for strabismus surgery and analyze the trend for the period 2014–2019 using the data collected by local eye hospitals in northeast China.

Methods: This study was based on 6-year strabismus medical expenditure data collected from the eye hospital of the first affiliated hospital of Harbin medical university, covering 3596 strabismus patients who had strabismus surgery. All medical expenditure data were adjusted to 2014 using China's annual consumer price index to remove the effects of inflation.

Results: The average direct medical expenditure for strabismus cares (in 2014) was 5309.6 CNY (US\$870.4), and the annual growth rates from 2015 to 2019 (compared with the previous year) were 9.3, 7.7, 21.7, 14.5, and 4.3%, respectively. Surgical expenses accounted for the highest proportion (33.1%) of the total medical expenses followed by examinations expenses (19.7%) and medical consumables expenses (18.7%). The regression coefficient for general anaesthesia was 1804.5 and age was less than 0.

Conclusion: The average direct medical expenditure for strabismus increases year by year, and the growth rate is rapid. Anesthesia was the most important factor increasing medical cost, and age was negatively correlated with cost.

Keywords: Strabismus, Surgery, Medical expenditure, China

Background

Strabismus is a common eye disease, with a prevalence of 1-4% in the population [1-3]. Many factors affect the prevalence of strabismus, such as age, gender, region, refraction, etc. There are different views on the trend of strabismus prevalence with age. Kvarnström et al. [4]

[†]Lei Yang and Yiduo Min contributed equally to this work

*Correspondence: jiazhiyan@126.com

¹ Department of Ophthalmology, The First Affiliated Hospital of Harbin Medical University, Harbin, Heilongjiang, China Full list of author information is available at the end of the article that age does not affect the prevalence of strabismus [5, 6]. Refractive error is also one of the important factors influencing the prevalence of strabismus. The prevalence of strabismus in western countries is higher than that in Asian countries [7], probably because of the high incidence of hyperopia [8, 9]. In addition, the higher prevalence of strabismus in female may be related to the higher prevalence of hyperopia in female [10]. However, some studies suggest that there is no gender difference in the prevalence of strabismus [11, 12]. Gender differences may be due to other factors, such as age distribution,

considered that age is an important factor of the prevalence of strabismus. However, some studies have shown



© The Author(s) 2022. **Open Access** This article is licensed under a Creative Commons Attribution 4.0 International License, which permits use, sharing, adaptation, distribution and reproduction in any medium or format, as long as you give appropriate credit to the original author(s) and the source, provide a link to the Creative Commons licence, and indicate if changes were made. The images or other third party material in this article are included in the article's Creative Commons licence, unless indicated otherwise in a credit line to the material. If material is not included in the article's Creative Commons licence and your intended use is not permitted by statutory regulation or exceeds the permitted use, you will need to obtain permission directly from the copyright holder. To view a copy of this licence, wisit http://creativecommons.org/licenses/by/4.0/. The Creative Commons Public Domain Dedication waiver (http://creativecommons.org/publicdomain/zero/1.0/) applies to the data made available in this article, unless otherwise stated in a credit line to the data.

race, and genetic and environmental factors of the study population [7]. It has been reported that the prevalence of strabismus has no significant correlation with age, gender, place of residence and refractive error [13]. The risk factors of strabismus include premature birth, low birth weight, smoking during pregnancy, family history, etc. [12, 14, 15].

The effects of strabismus are multidimensional, with potentially detrimental effects on overall health and quality of life [1, 3, 16–20]. Even the quality of life of the family members of strabismus patients may decline [21, 22]. Most types of strabismus usually require surgical treatment, and studies have demonstrated the clinical and functional benefits of strabismus surgery [20, 23-26]. It can improve binocular vision and psychosocial functioning. Even in adults with long-standing strabismus, binocular vision improves after strabismus surgery, and stereopsis may be restored in some patients [24, 27]. However, strabismus surgery is often labeled as "cosmetic", that is the reason why strabismus is not in health insurance coverage in China, and even many ophthalmologists hold the same misconception [28]. This prevents strabismus patients from getting treatment in early stages.

Accurate estimates of strabismus treatment costs are necessary for health care. Information on hospitalization costs associated with strabismus surgery is equally important for clinicians to increase their understanding of the economic impact of surgical interventions, as well as for patients to get information of the accurate manner of expected medical costs. Previous studies have mostly paid attention to assess the cost utility and functional and psychosocial benefits of strabismus surgery [29–32], but the year-to-year trends in hospitalization costs for strabismus and the associated influencing factors have not been systematically studied. The purpose of this study was to present a 6 -year trend and influencing factor analysis of the overall hospitalization costs associated with strabismus surgery.

Methods

Data source and sample size

The data were obtained from the information system database of the eye hospital of the first affiliated hospital of Harbin medical university. The eye hospital is the best eye hospital in Northeast China. Information on the inpatient medical expenses of all strabismus patients from January 2014 to July 2019 was extracted from the database, with a total of 3819 strabismus patients.

Medical expenditure data inclusion/exclusion criteria

The inclusion of medical expenditure data for hospitalized patients is subject to the following conditions simultaneously: (1) a diagnosis of strabismus requiring surgery; (2) a single diagnosis with no other medical treatment costs incurred; (3) the discharge date is From January 1st, 2014 to July 31st, 2019; (4) the patient's basic information, cost information, and clinical information (clinical diagnosis, treatment plan, anesthesia, etc.) are complete.

Exclusion criteria: (1) cases with two or more diseases; (2) patients with incomplete information.

A total of 3819 inpatients with strabismus from 2014 to 2019 year were extracted from the database. 31 cases with incomplete information and 192 cases with non-single diagnosis were excluded, finally 3596 cases of strabismus being included in this study.

Categories of medical expenses for this study: surgical treatment (surgery, anaesthesia), drug, medical consumables (consumables for treatment, consumables for surgery), examinations (laboratory test, imaging and clinical diagnostic items), others (general medical service, general treatment operation, nursing and other).

Data analysis

All costs are reported in China Yuan (CNY) based on the value in 2014, and are calculated based on the Consumer Price Index (CPI) for urban residents in Heilongjiang Province, with price adjustments for yearly medical expenses. Statistical analysis was performed using SAS 9.4 and SPSS 24.0 software. To analyze the changes of various expenses in different years: (1) to calculate the mean and standard deviation of costs for each year; (2) the cost was used as the dependent variable, the CPI as the covariate, and the year was included in the linear regression model as a continuous variable, and the P value of the linear trend test of the cost change with the year was obtained; (3) the cost was used as the dependent variable, the CPI as the covariate, and the year was included in the regression model as a categorical variable (2014 as the reference level), and covariance analysis was performed. Partial correlation was used to analyze the relationship between the total cost and sub-cost for each year, adjusting the CPI, and calculating the Spearman's correlation coefficient. Nonparametric tests and univariate linear regression were used to analyze the relationship between total cost and gender, funding, age, length of hospital stay. On the basis of univariate analysis, multiple linear regression

 Table 1
 Characteristics
 of
 inpatient
 cases
 incorporating

 strabismus, 2014–2019

| Variables | Results (n = 3596) |
|---|--------------------|
| Gender | |
| Female | 1704 (47.0%) |
| Male | 1892 (53.0%) |
| Average age at surgery | 17.9 |
| Age of surgery | |
| <u>≤</u> 12 | 1568 (48.4%) |
| 13–24 | 1240 (34.5%) |
| 25–60 | 767 (21.3%) |
| >60 | 21 (0.6%) |
| Length of stay | |
| Median | 4 days |
| Average | 4.4 days |
| Funding | |
| Self-funded | 3004 (83.4%) |
| Basic medical insurance for urban residents | 149 (4.1%) |
| Urban employee basic medical insurance | 32 (0.8%) |
| Other social insurance | 128 (3.5%) |
| New rural cooperative medical insurance | 124 (3.4%) |
| Other | 159 (4.4%) |
| Anesthesia | |
| General anaesthesia | 2053 (57.1%) |
| Local anaesthesia | 1543 (42.9%) |

was used to analyze the influence of each factor on the total cost.

Values of P < 0.05 were considered statistically significant.

Results

Sample characteristics

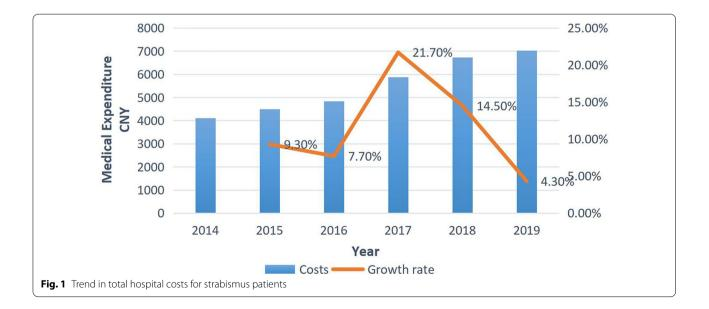
A total of 3596 strabismus patients with strabismus were included for the period 2014–2019 (Table 1, Page 27). Male:female = 1.11:1. The youngest patient was 1 year old and the oldest was 71 years old. In terms of funding, the most of patients (83.4%) were fully self-funded. General anaesthesia was usually used in patients who cannot tolerate surgery, including extraocular muscle paralysis (2053 cases, 57.0%), and 1465 patients under 12 years old, accounting for 93.4%. The local anesthesia method in this study is the dropping of obucaine hydrochloride in conjunctival sac combined with subconjunctival injection of lidocaine. About the length of hospital stay, the lowest day was 2 days, the most day was 13 days, and the average day was 4.4 days.

The changing trend of hospitalization expenses for strabismus patients

The average cost of hospitalization was 5,309.6CNY (US\$870.4) increasing year by year, with a faster rate of growth in 2017 and 2018 (Fig. 1). Expenditure percentages for drugs decreased over time, with the largest reductions in 2017(6.0%) and 2018 (22.5%). Medical consumables costs and examinations costs increased significantly since 2017, with a maximum growth rate of more than 40%. See Fig. 2 and Table 2.

The composition ratio of hospitalization expenses for strabismus patients

The percentage of surgical treatment costs was the highest approximately 42.0%, followed by examinations



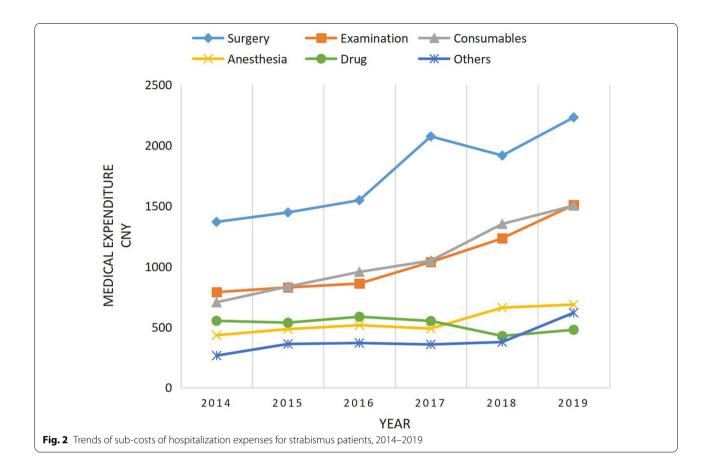


Table 2 Trend in total hospital costs for strabismus patients, 2014–2019

| Costs | 2014 | 2015 | 2016 | 2017 | 2018 | 2019 | P* |
|----------------|-----------------|-----------------|------------------|-------------------|-------------------|-------------------|------------------|
| -X±SD | 4111 ± 1049 | 4492 ± 1049 | 4835 ± 1080 | 5884 ± 1467 | 6734 ± 1408 | 7023 ± 1380 | |
| $\beta \pm SE$ | 0 (ref.) | 437.2±68.1 | 762.5 ± 66.2 | 1802.3 ± 68.2 | 2560.3 ± 72.7 | 2846.2 ± 83.1 | 613.2 ± 13.6 |

⁻ X mean; SD standard deviation; β regression coefficient; SE standard error

P*: significance of the change trends across years

and consumables costs, as shown in the Table 3. The percentage of surgery and anaesthesia costs decreased slightly over time. The proportion of examinations and consumables costs increased almost year by year. The proportion of drug costs was on a decreasing trend (Fig. 3). The cost of surgical treatment had the highest correlation with total costs, followed by the cost of drug and medical consumables (Table 3).

The influencing factors of hospitalization costs in strabismus patients *Univariate analysis*

Age, gender and anesthesia were significant difference with total costs. There was no statistically significant

difference about length of stay and funding, as shown in Tables 4 and 5.

Multi-factor analysis

Age and the total cost show negative correlation, that is, the older the age, the lower the total cost. At the same time, we found a positive correlation between the total cost and general anesthesia. By the partial correlation analysis, anaesthesia costs were most closely associated with changes in total hospital costs. Therefore, anaesthesia techniques is the most important factor affecting the cost of strabismus hospitalization. The results of the multivariate analysis are shown in Table 6.
 Table 3
 Correlation and composition of various inpatient costs

 to total costs
 Costs

| Costs | Percentage $\overline{X} \pm SD$ | Spearman's correlation coefficient ^a |
|-----------------------------|----------------------------------|---|
| General medical service | 0.0504±0.0441 | - 0.01900 |
| General treatment operation | 0.0056 ± 0.0050 | 0.72421 |
| Nursing | 0.0078 ± 0.0072 | 0.49969 |
| Other | 0.0060 ± 0.0040 | 0.28483 |
| Laboratory test | 0.0940 ± 0.0291 | 0.04636 |
| Clinical diagnosis project | 0.0137 ± 0.0150 | - 0.53679 |
| Imaging | 0.0896 ± 0.0309 | 0.11433 |
| Drug | 0.1010 ± 0.0467 | 0.74986 |
| Consumables for treatment | 0.0697 ± 0.0216 | 0.74092 |
| Consumables for surgery | 0.1170 ± 0.0295 | 0.74961 |
| Surgical treatment | 0.4195 ± 0.0659 | 0.86107 |
| Anesthesia | 0.0889 ± 0.0663 | 0.81633 |
| Surgery | 0.3306 ± 0.0859 | 0.52629 |

^a Spearman's correlation coefficient, adjusted for CPI

Discussion

Strabismus surgery has been shown to be cost-effective and "very cost-effective" [31, 32], with similar health benefits to cataracts [31]. This is the first comprehensive study to reflect the current situation of medical costs associated with strabismus surgery by analyzing the trend of strabismus surgery costs and its influencing factors.

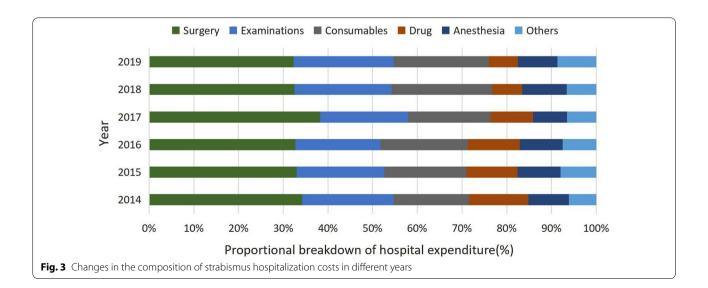
In this study, the number of patients under the age of 12 still accounts for the largest proportion, about 48.4%. It is probably traceable to the increasing attention to children's health, increasing consultation and screening rates of children as higher living standards in China [33]. Most

Table 4 The influence of measurement data on total costs ofhospitalization

| Variables | Regression coefficients | t | Р |
|----------------|-------------------------|----------|-------|
| Age | - 59.465 | - 29.219 | 0.000 |
| Length of stay | - 1.400 | - 0.065 | 0.949 |

children receive treatment in the early stages of the disease. Kvarnström et al. pointed out that the prevalence of strabismus was highest in 4 -year-old children, and then showed a downward trend [8]. This shows that strabismus is still a common disease in children [34]. In terms of funding, over 80% of the patients in this study paid fees themselves. All types of strabismus have not been included in the scope of medical insurance reimbursement except paralytic strabismus in China. As we know, the main purpose of strabismus treatment is to improve the binocular visual function and psychosocial function [35, 36]. Strabismus surgery not only is a cosmetic procedure, but also is a functional restoration procedure [29]. Therefore, it is recommended that strabismus should be brought into the scope of medical insurance in China. Medical insurance can supervise medical services, guide medical institutions to take the initiative to control costs and provide early treatment to more patients, especially those with a heavier financial burden [37]. The early diagnosis and treatment of strabismus are essential to restore visual function and reduce the risk of amblyopia [38].

This study found that the total cost of hospitalization for strabismus increased over time. The year-onyear growth rate of hospitalization expenses in 2017 and 2018 was significantly higher than those in 2015 and 2016. The most of the sub-costs kept increasing,



| Variables | Groups | Number of participants | Median (Interquartile range) | Statistics | Р |
|------------|---------------------|------------------------|---------------------------------|------------|-------|
| Gender | Male | 1704 | 5287.00 (1997.47) | - 2.465 | 0.014 |
| | Female | 1892 | 5169.81 (2039.55) | | |
| Funding | Medical insurance | 433 | 5287.68 (1823.79) | 4.659 | 0.097 |
| | Self-fund | 3004 | 213.78 (2014.26) | | |
| | Others | 159 | 5430.93 (2345.04) | | |
| Anesthesia | Local anaesthesia | 1543 | 3972.25 (1744.76) | - 34.390 | 0.000 |
| | General anaesthesia | 2053 | 5675.79 (2073.72) | | |

Table 5 The influence of enumeration data on total costs of hospitalization

Table 6 Results of multiple regression analysis of factors influencing total hospital costs

| Variables | Regression coefficient | t | Р |
|-----------------------------------|------------------------|---------|----------|
| Gender—female | - 31.216 | - 0.785 | 0.432289 |
| Anesthesia—general anaesthesia | 1804.481 | 34.167 | 0.000 |
| Age | - 7.678 | - 3.470 | 0.000 |

especially the costs of consumables and examinations, which leading to a significant increase in the total hospitalization costs. The only sub-costs that have declined were the costs of drug (particularly Western medicine) and general medical service, which may be influenced by the zero-mark-up medicines policy that has been fully implemented in the hospital since 2017. In China, a series of policies about the zero-mark-up medicines is the part of the new health-care reform, including abolition of drug mark-ups in all public hospitals, reduction of the prices of medical consumables and examination, raising the prices of items that reflect the value of the technical services of medical staff, such as surgery, nursing, etc. [39]. The general goal of the reforms were the growth rate of medical expenses in public hospitals reduced to less than 10% [39]. The hospital fell short of its goal, from the data of the study. There are many possible reasons: (1) the relatively slow increase in the cost of medical items reflecting the professional value, and the rapid reduction for drug costs (surgery costs showed a negative increase in 2018, while drug costs fell at a maximum rate of 22.5%). Those led to excessive examinations, and the total costs did not decrease but increase [40, 41]. (2) The price and amount of consumables used are not clearly specified, which may lead to high consumables costs and frequent use of consumables [42]. (3) Strabismus is not included in the medical insurance coverage, so medical insurance policy cannot be used to restrain medical behavior.

The cost of surgical treatment showed a downward trend except for a slight increase in 2017. The proportion of examinations costs and consumables costs have increased year by year, which was unreasonable and resulted in the continuous increase of the total cost of hospitalization.

The study shows the main factors, which influence the total of hospitalization for strabismus, are consumables costs, type of anesthesia and age. Consumables costs had a greater impact on the change of hospitalization costs. Therefore, it is necessary to reduce consumables costs and examinations costs, and to increase the costs for medical services, such as nursing costs, treatment costs and operation costs, etc. [43]. In particular, it is necessary to increase the cost of surgery reasonably. Compared with cataract, strabismus surgery was performed by two doctors. So operation costs should be more higher [29], in order to reflect the labour value of the medical staff.

The different anaesthesia techniques affect the total cost of hospitalization and the proportion of each subcosts. The cost of general anaesthesia is significantly higher than that of local anaesthesia. General anaesthesia is often used for strabismus surgery in some countries and regions [29]. However, we believe that topical anaesthesia combined with local infiltration should be used as far as possible when the patients can cooperate and tolerate the procedure. There are three possible explanations. The first, topical anaesthesia can avoid the risks of general anaesthesia and other local anaesthetic techniques [44], reduce the incidence of oculocentric reflexes [45], post-operative nausea and vomiting [46, 47], and recover faster for post-operative patients. In addition, with the cooperation of the patients during the operation, the strabismus surgery with one-stage adjustable sutures can bring better effect and long-term stability [48, 49]. At last, it can reduce the total cost of hospitalization for strabismus and the economic burden of patients.

The multivariate analysis showed that the younger the age, the higher the cost of hospitalization. Patients with strabismus at different ages may have an impact on the total cost of hospitalization in various ways. The proportion of patients (\leq 12 years old) under general anaesthesia is over 90%In addition, the costs of items, such as blood collection and nursing are charged at an additional 20–30% for children(\leq 6 years old).

The optimal timing of strabismus surgery is still controversial, but it is widely accepted that strabismus surgery should be performed before children's visual maturity (before 8 years old) [50]. Although the younger the child is, the greater the cost of strabismus surgery, from the perspective of patients early surgery can improve visual function without adverse long-term effects.

Age and the mode of anesthesia interact to some extent and work together on the total hospital costs. For example, 12-year-old strabismus patients mostly use general anesthesia (>90%), with the average hospitalization cost of 6343.4 CNY. In addition, the proportion of general anesthesia in patients aged 13–24 years was about 42.6%, with the average hospitalization cost of 5352.8 CNY.

In this study, the length of stay did not have a statistically significant effect on hospitalization costs. However, previous studies have shown that the length of stay of many diseases heavily influenced hospitalization costs [51-53]. This may be due to the fact that the majority of strabismus patients are children with no other concomitant illnesses which incur additional costs. In addition, post-operative examination cannot be required for strabismus during hospitalization and only items with lower fees were charged, such as consultation and nursing fees. Besides, the short duration of strabismus surgery and the absence of serious post-operative complications make it suitable for day ward management. The day ward shortens the length of stay, reduces the stress, anxiety and mental strain caused by prolonged hospitalization, and improves patient satisfaction. The shorter length of hospital stay also speeds up bed turnover, freeing up more beds for critically ill patients and greatly improving bed utilization efficiency [54].

Limitations

In this study, we aimed to estimate direct medical costs of strabismus patients based on medical records, while indirect and intangible costs were not included. This may lead to an underestimation of the medical costs associated with strabismus and an inability to accurately assess the financial burden on patients with strabismus. In addition, although a large sample was collected in this study, it still needs to be further demonstrated by multi-center studies.

Conclusion

To our knowledge, this is the first study to perform trend analysis on the economic evidence of surgery for persons with strabismus. The total costs of hospitalization for strabismus had been increasing year by year and the growth rate is relatively fast. The general medical service costs and drug costs showed a downward trend, but the costs of medical consumables and examinations showed an increasing trend. Surgical costs account for the largest proportion, followed by examinations costs and medical consumables costs. In this study, we found that the mode of anaesthesia was the most significant influencing factor and age was negatively associated with the costs of hospitalization. Surgical treatment expenses (included operation and anesthesia expenses) had the greatest correlation with changes in total hospitalization expenses, followed by medicine expenses and medical consumables expenses. Reducing the costs of surgery, medical consumables and examinations are the means that can reduce the economic burden of strabismus patients. So, more attention should be paid to how strabismus can be included in Chinese Medical Insurance System.

Acknowledgements

Not applicable.

Author contributions

LY was responsible for designing the review protocol, writing the protocol and report, conducting the search, screening potentially eligible studies, extracting and analyzing data, interpreting results, updating reference lists. ZYJ was responsible for designing the review protocol and screening potentially eligible studies. She contributed to writing the report, extracting and analyzing data, interpreting results and creating 'Summary of findings' tables. YPW extracted and analyzed data and interpreted results. BTS and RHZ contributed to data extraction and provided feedback on the report. All authors read and approved the final manuscript.

Funding

No funding was received for this research.

Availability of data and materials

All data are available on reasonable request. The data described in this article can be freely and openly accessed at Science Data Back: https://www.scidb. cn/s/rMrmUr.

Declarations

Ethics approval and consent to participate Not applicable.

Consent for publication

Consent for publication is not applicable as this study did not include names, images, or videos relating to individual participants.

Competing interests

The authors declare that they have no competing interests.

Author details

¹Department of Ophthalmology, The First Affiliated Hospital of Harbin Medical University, Harbin, Heilongjiang, China. ²Department of Biostatistics, Harbin Medical University, Harbin, Heilongjiang, China.

Received: 19 April 2022 Accepted: 18 June 2022 Published online: 25 June 2022

References

- Govindan M, Mohney B, Diehl N, Burke J. Incidence and types of childhood exotropia: a population-based study. Ophthalmology. 2005;112(1):104–8.
- Matsuo T, Matsuo C. The prevalence of strabismus and amblyopia in Japanese elementary school children. Ophthalmic Epidemiol. 2005;12(1):31–6.
- Pan C, Zhu H, Yu J, Ding H, Bai J, Chen J, Yu R, Liu H. Epidemiology of intermittent exotropia in preschool children in China. Optom Vis Sci. 2016;93(1):57–62.
- Kvarnström G, Jakobsson P, Lennerstrand G. Visual screening of Swedish children: an ophthalmological evaluation. Acta Ophthalmol Scand. 2001;79(3):240–4.
- Lança C, Serra H, Prista J. Strabismus, visual acuity, and uncorrected refractive error in portuguese children aged 6 to 11 years. Strabismus. 2014;22(3):115–9.
- Ertekin YH, Tekin M, Uludag A, Arikan S, Sahin EM. Vision screening in children: Is 7–9 years of age a threshold for visual impairment? Pak J Med Sci. 2016;32(5):1194–8.
- Hashemi H, Pakzad R, Heydarian S, Yekta A, Aghamirsalim M, Shokrollahzadeh F, Khoshhal F, Pakbin M, Ramin S, Khabazkhoob M. Global and regional prevalence of strabismus: a comprehensive systematic review and meta-analysis. Strabismus. 2019;27(2):54–65.
- Chia A, Dirani M, Chan YH, Gazzard G, Au Eong KG, Selvaraj P, Ling Y, Quah BL, Young TL, Mitchell P, Varma R, Wong TY, Saw SM. Prevalence of amblyopia and strabismus in young Singaporean Chinese children. Invest Ophthalmol Vis Sci. 2010;51(7):3411–7.
- Hashemi H, Fotouhi A, Yekta A, Pakzad R, Ostadimoghaddam H, Khabazkhoob M. Global and regional estimates of prevalence of refractive errors: systematic review and meta-analysis. J Curr Ophthalmol. 2018;30(1):3–22.
- 10. Faghihi M, Ostadimoghaddam H, Yekta AA. Amblyopia and strabismus in Iranian school children, Mashhad. Strabismus. 2011;19(4):147–52.
- Chen X, Fu Z, Yu J, Ding H, Bai J, Chen J, Gong Y, Zhu H, Yu R, Liu H. Prevalence of amblyopia and strabismus in Eastern China: results from screening of preschool children aged 36–72 months. Br J Ophthalmol. 2016;100(4):515–9.
- Zhang X, Lau Y, Wang Y, Kam K, Ip P, Yip W, Ko S, Young A, Tham C, Pang C, Chen L, Yam J. Prevalence of strabismus and its risk factors among school aged children: the Hong Kong Children Eye Study. Sci Rep. 2021;11(1):13820.
- Hashemi H, Nabovati P, Yekta A, Ostadimoghaddam H, Behnia B, Khabazkhoob M. The prevalence of strabismus, heterophorias, and their associated factors in underserved rural areas of Iran. Strabismus. 2017;25(2):60–6.
- Chen D, Li R, Li X, Huang D, Wang Y, Zhao X, Zhang X, Sun Q, Hao Q, Tong H, Yao X, Fan W, Lu W, Dang J, Zhu H, Liu H. Prevalence, incidence and risk factors of strabismus in a Chinese population-based cohort of preschool children: the Nanjing Eye Study. Br J Ophthalmol. 2021;105(9):1203–10.
- Gulati S, Andrews C, Apkarian A, Musch D, Lee P, Stein J. Effect of gestational age and birth weight on the risk of strabismus among premature infants. JAMA Pediatr. 2014;168(9):850–6.
- 16. Jackson S, Gleeson K. The long-term psychosocial impact of corrective surgery for adults with strabismus. Br J Ophthalmol. 2013;97(10):1356–7.
- 17. Hatt S, Leske D, Kirgis P, Bradley E, Holmes J. The effects of strabismus on quality of life in adults. Am J Ophthalmol. 2007;144(5):643–7.
- Nelson B, Gunton K, Lasker J, Nelson L, Drohan L. The psychosocial aspects of strabismus in teenagers and adults and the impact of surgical correction. J AAPOS. 2008;12(1):72-76.e71.
- Righi S, Boffano P, Guglielmi V, Rossi P, Martorina M. Diplopia and driving: a problematic issue. J Cranio Maxillo Fac Sur. 2014;42(7):1329–33.
- Beauchamp G, Black B, Coats D, Enzenauer R, Hutchinson A, Saunders R, Simon J, Stager D, Stager D, Wilson M, Zobal-Ratner J, Felius J. The management of strabismus in adults—I. Clinical characteristics and treatment. J AAPOS. 2003;7(4):233–40.

- Lim S, Wong W, Ho R, Wong I. Childhood intermittent exotropia from a different angle: does severity affect quality of life? Br J Ophthalmol. 2015;99(10):1405–11.
- 22. Mojon-Azzi S, Kunz A, Mojon D. The perception of strabismus by children and adults. Graefes Arch Clin Exp Ophthalmol. 2011;249(5):753–7.
- Coats D, Paysse E, Towler A, Dipboye R. Impact of large angle horizontal strabismus on ability to obtain employment. Ophthalmology. 2000;107(2):402–5.
- 24. Lal G, Holmes J. Postoperative stereoacuity following realignment for chronic acquired strabismus in adults. J AAPOS. 2002;6(4):233–7.
- 25. Mets M, Beauchamp C, Haldi B. Binocularity following surgical correction of strabismus in adults. J AAPOS. 2004;8(5):435–8.
- Fawcett S, Felius J, Stager D. Predictive factors underlying the restoration of macular binocular vision in adults with acquired strabismus. J AAPOS. 2004;8(5):439–44.
- 27. Kushner B. The efficacy of strabismus surgery in adults: a review for primary care physicians. Postgrad Med J. 2011;87(1026):269–73.
- Coats D, Stager D, Beauchamp G, Stager D, Mazow M, Paysse E, Felius J. Reasons for delay of surgical intervention in adult strabismus. Arch Ophthalmol. 2005;123(4):497–9.
- Framme C, Gottschling J, Kuiper T, Lobbes W, Palmaers T, Brockmann D, Lagrèze WA, Hufendiek K. Cost unit accounting of strabismus surgery at a university eye hospital. Ophthalmologe. 2020;117(10):1006–14.
- Fujiike K, Mizuno Y, Hiratsuka Y, Yamada M. Quality of life and costutility assessment after strabismus surgery in adults. Jpn J Ophthalmol. 2011;55(3):268–76.
- Beauchamp CL, Beauchamp GR, Stager DR Sr, Brown MM, Brown GC, Felius J. The cost utility of strabismus surgery in adults. J aapos. 2006;10(5):394–9.
- Dickmann A, Aliberti S, Rebecchi M, Aprile I, Salerni A, Petroni S, Parrilla R, Perrotta V, Di Nardo E, Balestrazzi E. Improved sensory status and qualityof-life measures in adult patients after strabismus surgery. J AAPOS. 2013;17(1):25–8.
- Zhang J, Wang J, Wang Y, Zhang J. Disease constitution sequence analysis on inpatients of an ophthalmology hospital from 2014 to 2016. Chin Med Rec. 2018;19(01):59–63.
- Williams C, Northstone K, Howard M, Harvey I, Harrad R, Sparrow J. Prevalence and risk factors for common vision problems in children: data from the ALSPAC study. Br J Ophthalmol. 2008;92(7):959–64.
- Pineles SL, Demer JL, Isenberg SJ, Birch EE, Velez FG. Improvement in binocular summation after strabismus surgery. JAMA Ophthalmol. 2015;133(3):326–32.
- Ziaei H, Katibeh M, Mohammadi S, Mirzaei M, Moein H, Kheiri B, Taghaddos S, Rajavi Z. The impact of congenital strabismus surgery on quality of life in children. J Ophthalmic Vis Res. 2016;11(2):188–92.
- Jia ZY, Liu YF, Wu QH. Health economic evaluation of surgical treatment of strabismus in a single center. Chin J Strabismus Pediatr Ophthalmol. 2017;25(04):38–40.
- Muz O, Sanac A. Effects of surgical timing on surgical success and long-term motor and sensory outcomes of infantile esotropia. J Pediatr Ophthalmol Strabismus. 2020;57(5):319–25.
- Council S. Notice of the state Council on printing and distributing the 13th five-year plan for deepening the reform of health care system. Commun State Counc Peoples Repub China. 2017;03:66–81.
- 40. Mei BX. The control and analysis of inpatient medical expenses. Financ Econ. 2016;29:103.
- Barber SL, Borowitz M, Bekedam H, Ma J. The hospital of the future in China: China's reform of public hospitals and trends from industrialized countries. Health Policy Plan. 2014;29(3):367–78.
- 42. Liu JN. The study on the change of hospitalization expenses under the background of City-level Public Hospital Reform in Hefei. Hefei: Anhui Medical University; 2017.
- Yang J, Han W. The impact of "Zero-Profit Drug Sales" on the hospital economic operation in a County Public Hospital of Xinjiang. Jiangsu Healthc Admin. 2016;27(06):10–1.
- Seijas O, de Gómez Liaño P, Merino P, Roberts C, de Gómez Liaño R. Topical anesthesia in strabismus surgery: a review of 101 cases. J Pediatr Ophthalmol Strabismus. 2009;46(4):218–22.
- Mills MD, Coats DK, Donahue SP, Wheeler DT. Strabismus surgery for adults: a report by the American Academy of Ophthalmology. Ophthalmology. 2004;111(6):1255–62.

- Kim S, Yang Y, Kim J. Tolerance of patients and postoperative results: topical anesthesia for strabismus surgery. J Pediatr Ophthalmol Strabismus. 2000;37(6):344–8.
- Zou L, Liu R, Liu H, Huang L, Liu Y, Wang A. Single-stage surgery for symptomatic small-angle strabismus under topical anaesthesia. Can J Ophthalmol. 2014;49(2):222–7.
- Buffenn A. Adjustable suture use in strabismus surgery. Curr Opin Ophthalmol. 2005;16(5):294–7.
- Chang Y, Ryu I, Han S, Lee S, Lee J. Intraoperative adjustment in strabismus surgery under topical anesthesia. Yonsei Med J. 2006;47(5):667–71.
- Chua AW, Chua MJ, Leung H, Kam PC. Anaesthetic considerations for strabismus surgery in children and adults. Anaesth Intensive Care. 2020;48(4):277–88.
- 51. Wu MP, Liu P, Xu W, Ni AL, Zhang QF. Analysis on the structure and influencing factors of a hospital. Chin Med Rec. 2021;22(09):76–80.
- Du J, Guo HM, Huang LF, Yin DH, Yang JN. Analysis of the relationship between the average cost and hospitalization days based on big data. Chin Med Rec. 2017;18(02):51–4.
- Zhang TL. Study on hospitalization expenses and influencing factors of cataract patients in one of top-three hospitals in Qingdao. Qingdao: Qingdao University; 2019.
- Zhuang M, Cao J, Cui M, Yuan S, Liu Q, Fan W. Evaluation of day care versus inpatient cataract surgery performed at a Jiangsu public Tertiary A hospital. BMC Ophthalmol. 2018;18(1):134.

Publisher's Note

Springer Nature remains neutral with regard to jurisdictional claims in published maps and institutional affiliations.

Ready to submit your research? Choose BMC and benefit from:

- fast, convenient online submission
- thorough peer review by experienced researchers in your field
- rapid publication on acceptance
- support for research data, including large and complex data types
- gold Open Access which fosters wider collaboration and increased citations
- maximum visibility for your research: over 100M website views per year

At BMC, research is always in progress.

Learn more biomedcentral.com/submissions

